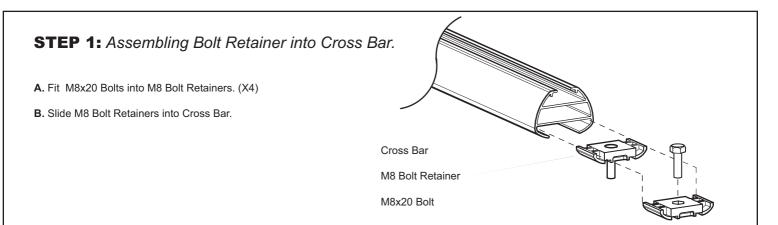
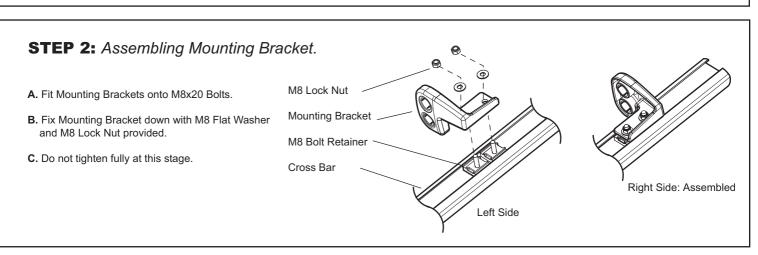


FITTING INSTRUCTIONS: ROLLER TO CROSS BAR

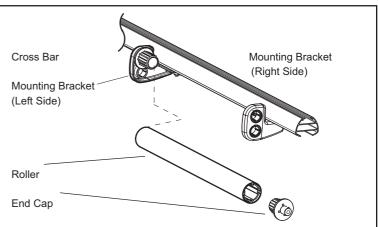
PART NO: RCRK2 RCLRA-05 RCLRA-07





STEP 3: Assembing Roller to Cross Bar.

- A. Fit Roller End Cap into both ends of the Ladder Roller.
- **B.** Fit Ladder Roller into upper hole of Mounting Bracket on the Cross Bar
- C. While holding Ladder Roller in the Left Mounting Bracket, slide the Right Mounting Bracket assembly towards the Ladder Roller untill the End Cap of the Roller fits into the upper hole of the Right Mounting Bracket.
- **D.** Once roller is in position, tighten all Lock Nuts firmly.



STEP 4: Complete Assembly.

